

Daily Derivatives & Market Report

dy/dx

CONTENTS

Pg No.	Particulars
3	Market Summary
4	Nifty Futures – Derivatives Snap
5	Activity in Nifty Options
6	What do Nifty Technicals suggest
	Disclaimer



Market Summary

Domestic Indices	Close	Points	% Chg
SENSEX	29409.5	172.4	0.59
NIFTY	9045.2	-62.80	-0.69
MIDCAP	13911.6	99.57	0.72
SMLCAP	14153.4	82.09	0.58
BSEFMC	9217.7	18.23	0.20
AUTO	22029.5	169.2	0.77
POWER	2251.8	16.8	0.75
REALTY	1583.4	-5.57	-0.35
BSE IT	10401.5	41.28	0.40
BANKEX	24213.0	187.8	0.78
OILGAS	13291.9	-33.13	-0.25
METAL	11621.2	65.31	0.57

Currency Futures	Close	Pre. Pts	% Chg
29-Mar-16 EUR-INR	-	70.70	-
29-Mar-16 USD-INR	-	65.05	-
29-Mar-16 GBP-INR	-	81.91	-
29-Mar-16 JPY-INR	-	58.97	-

Advance/ Decline	Adv	Dec	Un Ch.
NSE	903	732	88
BSE	1439	1403	212

FII/DII Capital Mkt*	Buy	Sell	Net
FII	11732	5317	6415
DII	2972	2616	356

*NOTE: - FII AND DII data figure is provisional

Market Commentary

It turned out to be a stable day for the Indian benchmark indices, which climbed well over half a percent point and managed to end above the crucial support levels. Investors remained optimistic on hopes that the Goods and Services Tax (GST) will be implemented on time. The government introduced the supporting legislation for the GST in Parliament on Monday, reinforcing expectations that it would make the July 1 deadline for the roll-out of this singular tax reform. According to Revenue Secretary Hasmukh Adhia, GST will not only usher in a transparent tax system thereby reducing cascading of taxes, but will also result in reduction of prices for consumers and broaden the tax base in the country. Investors got further confidence with the report that manufacturing activity improved in March after a three months of decline, while various government measures are likely to push up activity in the infrastructure sector going forward. The yearly SBI Composite Index, one of leading indicator for manufacturing activity in the Indian economy, bounced back to above 50-mark level to 50.3 after 3-months of decline. The report also noted that going by the findings, index of industrial production (IIP) growth may continue to be in the positive territory in February and March, this year.

On the global front, Asian equity markets ended mostly higher on Tuesday as investors shrugged off US President Donald Trump's drubbing on health care and turned hopeful that the White House will take a lead role in crafting legislation to overhaul the US tax code, which has bi-partisan support across the country

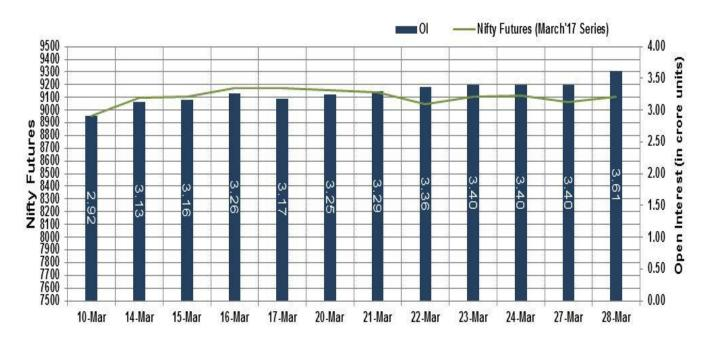
Market Turnover & FII Derivative Data

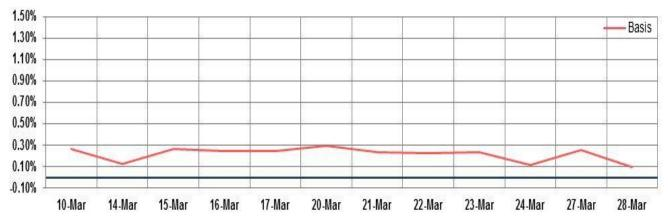
Market TO	Current	Previous	Net%
BSE CASH	18978	8810	115
NSE CASH	24396	26834	(9)
NSE FO	461271	514164	(10)

FII Derivatives	Buy	Sell	Net
Ind. Futures	8062	7762	300
Ind. Options	32587	33045	(457)
Stk. Futures	29466	28601	865
Stk. Options	4863	4885	(22)



Nifty Futures







Bank Nifty Futures

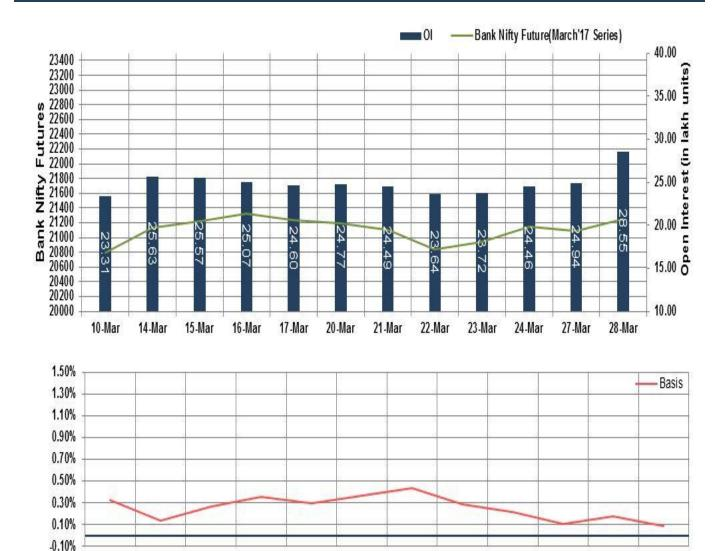
10-Mar

14-Mar

15-Mar

16-Mar

17-Mar



Tuesday, March 28, 2017 5

20-Mar

21-Mar

22-Mar

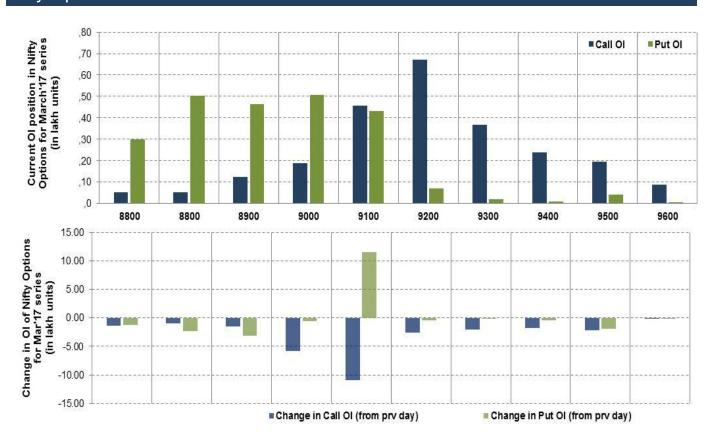
23-Mar

24-Mar

27-Mar

28-Mar

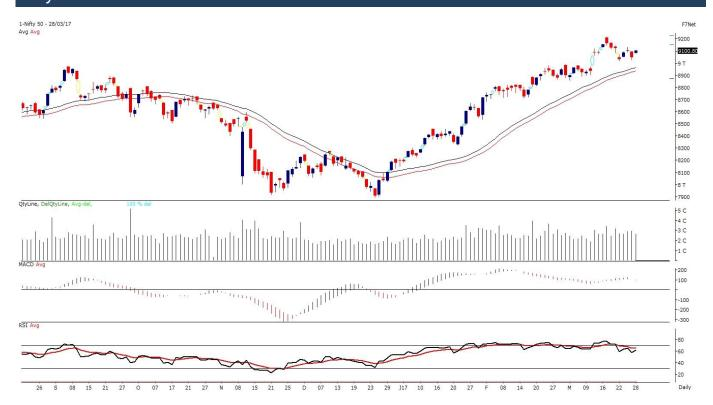
Nifty Options



Note — Change in OI of Nifty Options refers to change from previous trading day Source-NSE, SIHL Derivatives Research (Institutional Equities)

- → Among Nifty calls 9,200 SP from the March month expiry was the most active call with a reduction of 0.26 million in open interest.
- → Among Nifty puts, 9,000 SP from the March month expiry was the most active put with a reduction of 0.06 million open interests.
- \rightarrow The maximum OI outstanding for Calls was at 9,200 SP (6.728mn) and that for Puts was at 9,000 SP (5.07mn).

Nifty Technicals & Indices Levels



Nifty Cash prices have settled at 9045.2 down by 0.69% from its previous close. On the upper side prices are likely to trade higher till 9100 and 9150 levels, while lower side it has support of 9000 and 8950 levels. Intraday traders should be cautious and take position accordingly.

Source-Spider, SIHL Research (Institutional Equities)

Pivot	CMP	R2	R1	Pivot	S1	S2
Nifty	9101	9127.6	9114.2	9097	9083.6	9066.4
Sensex	29410	29525.3	29467.4	29384	29326.4	29243.4
Nifty Futures	9110	9144.7	9127.1	9106	9088.7	9067.9
Bank Nifty	21225	21331.7	21278.6	21212	21158.6	21091.8
CNX IT	10681	10786.8	10733.9	10696	10643.4	10605.7



Fresh Longs ↑ Open Interest ↑ Pr					
Script	Prev. OI	Cur. OI	% Chg. OI	LTP	Price % Chg
VOLTAS	4,922,000	5,012,000	1.83	392.00	0.67
-	-	-	-	-	-
-	-	-	-	-	-
-	-	-	-	-	-
Short-Covering → Open Interest	Price				
Script	Prev. OI	Cur. OI	% Chg. OI	LTP	Price % Chg
GRANULES	11,215,000	7,310,000	-34.82	140.45	0.36
GLENMARK	2,968,000	1,862,700	-37.24	879.15	0.23
ICIL	5999000	3692500	-38.45	198.80	0.18
ADANIPOWER	115560000	69360000	-39.98	40.05	2.04
Fresh Shorts ↑ Open Interest ↓ P					
Script	Prev. OI	Cur. OI	% Chg. OI	LTP	Price % Chg
HINDZINC	8,848,000	8,960,000	1.27	294.75	-0.37
-	-	-	-	-	-
-	-	-	-	-	-
-	-	-	-	-	-
Long Unwinding → Open Interest					
Script	Prev. OI	Cur. OI	% Chg. OI	LTP	Price % Chg
IBREALEST	25,960,000	18,840,000	-27.43	80.90	-1.34
BEL	24,322,500	17,419,500	-28.38	157.70	-0.25
ABIRLANUVO	2,437,200	1,680,400	-31.05	1538.15	-0.10
BHARATFIN	14,888,000	10,256,000	-31.11	836.00	-2.64



Disclaimer:

The Information provided by SMS or in newsletter or in any document has been prepared by Shah Investor's Home Ltd (SIHL). The Information provided by SMS or in newsletter does not constitute an offer or solicitation for the purchase or sale of any financial instrument or as an official confirmation of any transaction. The information contained herein is from publicly available data or other sources believed to be reliable, but we do not represent that it is accurate or complete and it should not be relied on as such. SIHL or any of its affiliates/ group companies shall not be in any way responsible for any loss or damage that may arise to any person from any inadvertent error in the information contained in this report or SMS. This Information provided by SMS, reports or in newsletter is provided for assistance only and is not intended to be and must not alone be taken as the basis for an investment decision. The user assumes the entire risk of any use made of this information. Each recipient of this Information provided by SMS, report or in newsletter should make such investigation as it deems necessary to arrive at an independent evaluation of an investment in the securities of companies referred to in this information provided by SMS, report or in newsletter (including the merits and risks involved), and should consult his own advisors to determine the merits and risks of such investment. The investment discussed or views expressed may not be suitable for all investors. This information is strictly confidential and is being furnished to you solely for your information.

The information should not be reproduced or redistributed or passed on directly or indirectly in any form to any other person or published, copied, in whole or in part, for any purpose. The information provided by report or SMS is not directed or intended for distribution to, or use by, any person or entity who is a citizen or resident of or located in any locality, state, country or other jurisdiction, where such distribution, publication, availability or use would be contrary to law, regulation or which would subject SIHL and affiliates/ group companies to any registration or licensing requirements within such jurisdiction. The distribution of this Information provided by SMS or in newsletter in certain jurisdictions may be restricted by law, and persons in whose possession this Information provided by SMS or in newsletter comes, should inform themselves about and observe, any such restrictions. The information given or Information provided by SMS, report or in newsletter is as of the date of the issue date of report or the date on which SMS provided and there can be no assurance that future results or events will be consistent with this information. This information is subject to change without any prior notice. SIHL reserves the right to make modifications and alterations to this statement as may be required from time to time. However, SIHL is under no obligation to update or keep the information current.

Nevertheless, SIHL is committed to providing independent and transparent recommendation to its client and would be happy to provide any information in response to specific client queries. Neither SIHL nor any of its affiliates, group companies, directors, employees, agents or representatives shall be liable for any damages whether direct, indirect, special or consequential including lost revenue or lost profits that may arise from or in connection with the use of the information. Past performance is not necessarily a guide to future performance. The disclosures of interest statements incorporated in the Information provided by SMS, report or in newsletter are provided solely to enhance the transparency and should not be treated as endorsement of the views expressed in the report. The analyst for this report certifies that all of the views expressed in this report accurately reflect his or her personal views about the subject company or companies and its or their securities, and no part of his or her compensation was, is or will be, directly or indirectly related to specific recommendations or views expressed in this report.

About Us:

Shah Investor's Home Ltd (SIHL) is an ISO 9001:2008 Certified financial Services Company established in 1994 at Ahmadabad, Gujarat. Customer satisfaction is guaranteed through our diversified product portfolio, professional management and customer first attitude. SIHL was the first broking house in Gujarat with membership in National Securities Depository Ltd (NSDL) and was the first broking name providing services in NSE F&O in Ahmedabad. Today, SIHL ranks among the top most players in Gujarat in retail stock broking area with 45 branches, 350 franchisee across India and providing service to more than 1,25,000 clients.